GETTING STARTED

- 1) Login (see other side)
- 2) Under Active Assignments you should see one of your courses
 - 3) Select All Activities
- 4) We HIGHLY ENCOURAGE you to review the PLATO student orientation and Syllabus for your course
- 5) Select the circle with the plus sign for the unit you want to work on (likely Unit 1 if you are just getting started)
- 6) Take the PRETEST. This will determine what you already know from that unit. If you "test out" of anything, it will be noted with a star
- 7) Work through each topic by first going through the tutorial and then the mastery test

GETTING HELP

- 1) Review the PLATO student orientation
- 2) ASK YOUR CLASSROOM PLATO INSTRUCTOR:

Periods 1-5 - Mr. Berning

Periods 6-8 - Mr. Sparks

ICE - Mr. Wrightsman

0 Periods - Email your Counselor


A-K <u>squillen@browncountyschools.com</u>

L-Z dalwine@browncountyschools.com

IT'S TEST TIME!

- 1) Post tests are <u>unlocked</u> for each unit, once you complete them they will lock and you will need to request a reset if your grade is unsatisfactory
- 2) FINAL EXAMS ARE LOCKED—this is the only task students MUST TAKE AT THE HIGH SCHOOL
- 3) The expectation is you will have at least one semester of coursework completed BY THE END OF THE SEMESTER if you are in ICE or working in a Plato classroom. Finals will be taken during the scheduled final exam period/dates at the end of the semester. IF YOU COMPLETE A COURSE before normally scheduled exam dates, please let your CLASSROOM PLATO INSTRUCTOR know you are ready to take the final so they can unlock it for you. 0 periods are HIGHLY ENCOURAGED to complete a course within the semester but not required.

CALCULATING YOUR FINAL GRADE




LOGGING INTO PLATO 101

STEP 1: Go to the Brown County High School website: www.browncountyschools.com

STEP 2: Select the Quick Links tab



STEP 3: Under Students, select Clever Apps Portal




STEP 4: Select Log in with Google



STEP 5: Log in using your BROWN COUNTY SCHOOLS Gmail account: First initial, last name, 2 digit graduation year @browncountyschools.com See example for student named Joe Smith, graduation year 2018



Password will be your student ID (lunch code) plus the first 3 letters of your first name



STEP 6: On the Clever Apps page select the Edmentum icon:



STEP 7: You should now see your Plato home page, Select All Activities under your class to get started.

